

X-SCO/N DATA SHEET

Suspended ceiling fastener





X-SCO/N Ceiling fastener

Product info

Product description

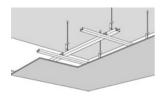
Designation X-SCO/N

Features

- Higher productivity up to 20 % project time savings frees up time to take on more projects, ultimately increasing your bottom line
- More comfortable jobsites less noise, dust and vibration when compared with drilling, helping to fulfill health and safety requirements on jobsites
- Peace of mind European Technical Assessment (ETA) approved system for suspended ceilings
- Easier to install quickly install a suspended ceiling hanger in seconds with Hilti direct fastening tools
- Added convenience as hangers can be fitted before the fastener is driven
- One clip suitable for both eyelet and Nonius hangers

Application conditions

Applications



Suspended ceiling



Suspended ceiling Hanger type: Eyelet Wire diameter: 4 mm



Suspended ceiling Hanger type: Nonius

Base materials



Concrete

Load conditions



Static/ quasi static

Environmental conditions



Dry indoor





Approvals and certificates

Annrova	0	and	certificates	٠

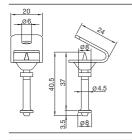
- 1 1		
Authority	Approval/certificate	Date of issue
Deutsches Institut	ETA-22/0587	24/07/2023
für Bautechnik (DIBt)		
Document Technique	3.1/24-1087_V1	18/09/2024
d'Application (DTA)		



 Not all information presented in this product data sheet might be subject to approval/certificate content. Please refer to approval/certificate for further information.

Product data

Dimensions



X-SCO/N ALH37

Material specification and material properties

Designation	Element	Material	Standard
X-SCO/N ALH37	Ceiling	S280GD+	EN 10346
	fastener	Z140-N-A-C	

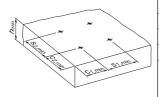
Designation	Element	Material	Coating	Minimum	Hard-
				coating	ness
				thickness	
				t _c [µm]	[HRC]
X-SCO/N ALH37	Nail	Carbon	Zinc	5	58
		steel			

Element	Material	Diameter [mm]
Plastic washer	Propylene	8



Application requirements

Base material properties and fastener positioning in base material



Base material	Concrete
Concrete class	C20/25 - C40/50
Base material thickness h _{min} [mm]	80
Edge distance c _{1,min} , c _{2, min} [mm]	150
Spacing s _{1, min} , s _{2, min} [mm]	200

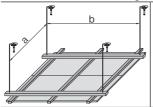


Performance data

Single point loads					
Designation	Hanger type	Characteristic resistance under tension load N _{Rk} [kN]	Recommended tension load N _{rec} [kN]		
X-SCO/N ALH37	Eyelet, Nonius	0.34	0.15		

System loads

Maximum allowable ceiling weight [kN/m²]



Hanger spacing b [mm]

rrying c	spacing a [mm]
----------	----------------

	500	600	700	800	900	1000	1100	1200
500	0.60	0.50	0.42	0.37	0.33	0.30	0.27	0.25
600	0.50	0.41	0.35	0.31	0.27	0.25	0.22	0.20
700	0.42	0.35	0.30	0.26	0.23	0.21	0.19	0.17
800	0.37	0.31	0.26	0.23	0.20	0.18	0.17	0.15
900	0.33	0.27	0.23	0.20	0.18	0.16	0.15	0.13
1000	0.30	0.25	0.21	0.18	0.16	0.15	0.13	0.12
1100	0.27	0.22	0.19	0.17	0.15	0.13	0.12	0.11
1200	0.25	0.20	0.17	0.15	0.13	0.12	0.11	0.10



- Allowable ceiling weights are calculated based on the single point recommended tension load of 0.15 kN.
- The eccentric load introduction into the fastener is already considered in these load values.
- Fastening of redundant non-structural components (details see ETA-22/0587).



Stick rate estimation Designation Soft/standard concrete concrete X-SCO/N ALH37 > 95 % 90-95 %



- The stick rate indicates the percentage of nails that were driven correctly to carry a load.
 - Stick rate can vary from the above values depending on job site conditions.

System recommendation

System recommendation for fastening single nails with powder-actuated tools

Designation	Powder-actuated tool			
	DX 6 F8 DX 5 F8 DX 460 F8			
Optional with pole tool	X-6-PT	X-PT 5	X-PT 460	
X-SCO/N ALH37				

■ = recommended □ = feasible

Cartridge recommendation

Base material	Cartridge color (tool power le	Cartridge color (tool power level)		
	Tool type:	Tool type:		
	DX 6 F8	DX 5 F8, DX 460 F8		
	Cartridge type: 6.8/11 M10	Cartridge type: 6.8/11 M10		
	for DX 6			
Soft/standard concrete	titanium ■ (4-7)	yellow □, red ■		



Tough concrete

• Tool power level adjustment by setting tests on site (see chapter quality assurance).

red ■, black ■

• For more details, please refer to the chapter Accessories and consumables compatibility in the Direct Fastening Technology Manual (DFTM).

titanium **(6-8)**,

black **■** (7-8)





Quality assurance							
Fastening inspection							
Hanger type		Designation	Fastener stand-off				
Physical Phy	The state of the s	X-SCO/N ALH37	h _{NHS} [mm]				
Eyelet	Nonius						



- Visible setting failures must be replaced with a new fastener, not in the same hole.
- These are abbreviated instructions which may vary by application. Always review/ follow the instructions accompanying the product.

Fastener program		
Item no. and description		
Designation	Item no	Description
X-SCO/N ALH37	2375247	Ceiling fastener